P.O.R.T.F. L.I.O

Due



你好! Salut! G'day!



sue_chen@live.com.au www.suecheninteriordesign.com.au @suecheninteriordesign







SUE CHEN

Bachelor of Interior Design (Commercial) Diploma of Interior Design and Decoration BCom (Accounting) Bachelor of Laws (LLB)

2020 SONA REPRESENTATIVE (TORRENS UNIVERSITY)

I'm an interior designer with a wealth of client-service experience, a passion for design research and travelling with a sketchpad in hand. I love designing custom solutions that are a harmonious blend of the local environment, my travels abroad, and my culture.

I am professional, organised, creative and intuitive.

I also have a strong teaching and mentoring focus, with three years experience as a sessional tutor at the University of Queensland and a student mentor at Torrens University.

I speak a smattering of Mandarin and French, and I believe great design has its own language capable of transcending cultural boundaries. I believe longevity is the key to sustainability and learning from the past gives us a better vision for the future.

"Art is not what you see, but what you make others see"

- Edgar Degas

DESIGN EXPERIENCE

LEARNING FACILITATOR - TORRENS UNIVERSITY (CURRENT) 2021

Lecturer/Learning Facilitator in Revit, Design Drawing face to face and online.

2020 Andreu World Design Competition - Participant

2019 - 2020 Student Mentor - Torrens University

Teaching / mentoring students with design software, including Sketchup, AutoCAD, Revit,

InDesign, Photoshop, hand sketching, and rendering using VRay and Enscape.

2019 RETAIL DESIGN ASSISTANT (WORK EXPERIENCE)

> I was a retail design assistant for Natalie Adams Design on a casual basis. Provided ad-hoc Revit drafting support as needed, rendering, assisted in site visits, and conducted design

research.

2019 MERCEDES BENZ DESIGN AWARD - PARTICIPANT

2018 - 2019 PRIVATE SOFTWARE TUTORING

Provided private tutoring in design software, including Sketchup, AutoCAD, InDesign,

Photoshop, and rendering using VRay and Enscape.

2017-2019 COLLABORATIVE LIVE CLIENT BRIEFS

Commercial office design for Capital b (Bevan Slattery);

Hospitality design for Northshore Harbour Cafe (Megan Sharpe);

Floating school in Bangladesh design concept for Mr Milan Kovac (architect).



Majorelle Gardens

Jordin Majorelle

aller au Carolo lanca. Dans Raboat, nous avent encontre avec un réprésentant de l'embassade de l'Australie à la maison de l'ambassade de l'Australie à la maison de l'ambassaderice. On a dispossée au

de l'amballadrice. On a Sportée au sujat de nor tour de design, le relations

economique entre Australie et Maroc, et la culture de Maroc. Après rous somme

allæen an le tasbah des ouday a pour des vues spectate picteuresques sur

Locasan Allantique.

Nour parsé j'este une nuit court? dans Casalhan ca avont aller au morralesch

le de le jour est en l'Is vé. Il ya endes personnes qui aller au quadbible", et les autres qui out allé au haman pour un marage

marocain traditionable. Moi, carge stilles

à côté de la piscine et fait du désign.

La prochain matin, notre première visite élait, bien sir, les jardins majords

et le musée Yves et Laurent.

Le jardin élaint toilement tranqu'il et vit, avec les bleu riche et ses jauhes soni clantP.R. 9-1-E.C.T.S



Le Jard 19/19 10-15min

P·U·B·L·I·S·H·I·N·G C·O·L·L·A·B·O·R·A·T·I·O·N


UNCOVERING MOROCCO: MATERIALS AND FINISHES

Book collaboration, with Nina Starkey and Michele Wake


This year, I was lucky enough to realise my dream of being published, and writing about my travels.

I collaborated on the book: "UNCOVERING MOROCCO: Materials and Finishes" (authors Nina Starkey and Michele Wake).

I designed book cover and layout, curated images, contributed photos, sketches, and my own words and voice to the book.







 \cdot 8 ·

S-I-D-E T-A-B-L-E

SINGED

2020 Andrew World Competition Entry - Auxiliary Table

This table is a unique blend of traditional Chinese interlocking joinery techniques, Japanese shou sugi ban, and the Australian native grevillea flower.

Using time honoured craftsmen techniques, it is purely, simply, timber. Only sustainably sourced timber, and even reclaimed timber or offcuts, with no nails or screws, only natural oils, stains. The artful application of fire to 'singe' the outer layers for protection is a visual reminder that even charred wood serves a purpose.

In nature, life continues to find a way. After a bushfire, the Australian native landscape is renewed with diverse growth from the seeds lying dormant under the topsoil. So, under the charred tray table is a clean (or reclaimed) timber table top with the burned imprint of Australian native grevillea flower.

Assembled like a 3D jigsaw puzzle, using techniques that have stood the test of time, it can be disassembled and repaired endlessly. Longevity is the key to sustainability, and a reminder of the wonder of nature and why we must protect it.

Hose interlooking joinery wherever possible.

- chinese style.

- no pe, serens / rails.

- min imal screws

Physical prototype at 1:5 scale using balsa wood and timber dowels.

For a video of the model making process, head to https://www.suecheninteriordesign.com.au/singed







 \cdot 10 \cdot





Using shou sugi ban technique applied to varying degrees at strategic places, reclaimed wood and off-cuts, the table is assembled using ancient Chinese interlocking joinery techniques.

Top right: disassembled table pieces.

Right: materials board

Above: Sketchup render using Enscape



Table assembly: axonometric wireframe of deconstructed table.

• 12 • • 13 •

E·S·C·A·P·E T·O L'O·C·C·I·T·A·N·I·A

RETAIL STORE RE-IMAGINING

2020 Student project

Site: Indooroopilly shopping centre

Store: l'Occitane


Be transported to the markets of Provence, France, with the re-imagined l'Occitane store concept, "Escape to Occitania".

Shopping here is a multi-sensory experience with sights, sounds, smells and even tastes of the region, showing off the natural beauty of Provence, to complement and hero l'Occitane's gorgeous products.

Right: storefront concept sketch. Hand sketch with copics.


Below: concept mood board

Bottom right: rendered elevation. Revit with Photoshop.



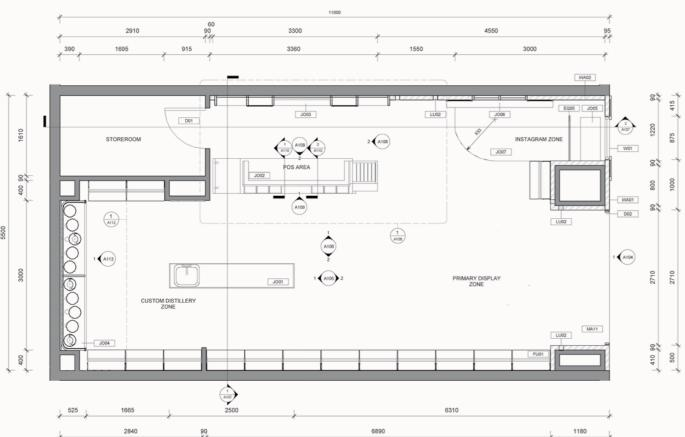
The custom brick wall behind the POS cart resembles the storefront, to bring the outside in and evoke the memory of shopping at an open air French market, with the scent of lavender all around.





• 14 • • • 15 •





Above: computer render using Revit with Enscape, finished in Photoshop Left: shop floor plan. Revit. Not shown to scale.

 \cdot 16 \cdot \cdot 17 \cdot

H.O.S.P.I.T.A.L.I.T.Y D.E.S.I.G.N

WILD CANARY BISTROT

2020 Student project

Site: Wild Canary Bistrot

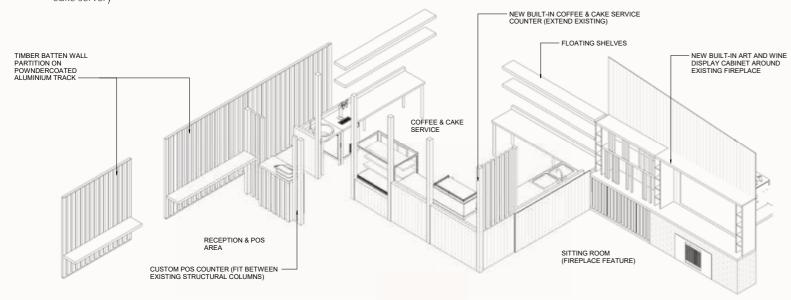
A contemporary secret garden, with a vibrant colour palette to complement the natural surrounds, set in a garden nursery.


With a variety of dining areas, featuring an outdoor pergola dining area with retractable roof, this site is perfect for all seasons.



Right: Renders: Revit with Enscape


Below: Isometric detail of joinery design for custom POS and coffee & cake servery





• 18 • • • 19 •

O.F.F.I.C.E D.E.S.I.G.N



 \cdot 20 \cdot

C. N.T.A.C.T M.E

To see more, head to my website below.

Phone: 0452 615 687

Email: sue_chen@live.com.au

Website: www.suecheninteriordesign.com.au

Linkedln: www.linkedin.com/in/suecheninteriordesign
Instagram: www.instagram.com/suecheninteriordesign



ALL SKETCHES, DRAWINGS, AND WORKS CONTAINED IN THIS DOCUMENT ARE NOT SHOW TO SCALE. DO NOT SCALE DRAWINGS. ARTIST IMPRESSIONS ONLY.

再见 À bientôt Until next time

Sue Chen I-N-T-E-R-I-O-R D-E-S-I-G-N